

FY 2022

THE COMPANY

CRESUD is an Argentine company, leader in the agribusiness for more than 80 years. We produce high quality goods, adding value to the Argentine agricultural production chain, with a growing presence in the region through investments in Brazil, Paraguay, and Bolivia. CRESUD is the only company of the sector whose shares are listed both on the Buenos Aires Stock Exchange (BYMA:CRES) and NASDAQ (NASDAQ:CRESY) with full transparency and responsibility.

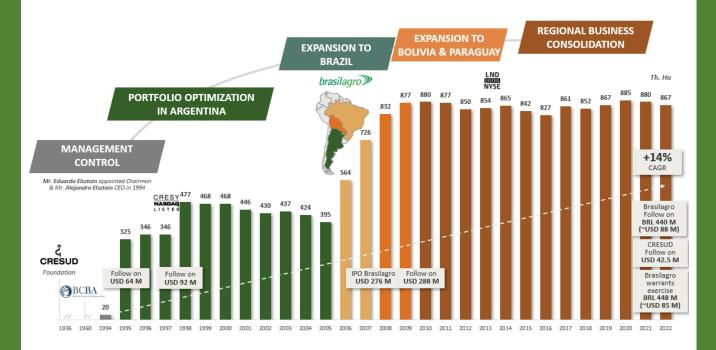
53.9%

 \mathbf{M}

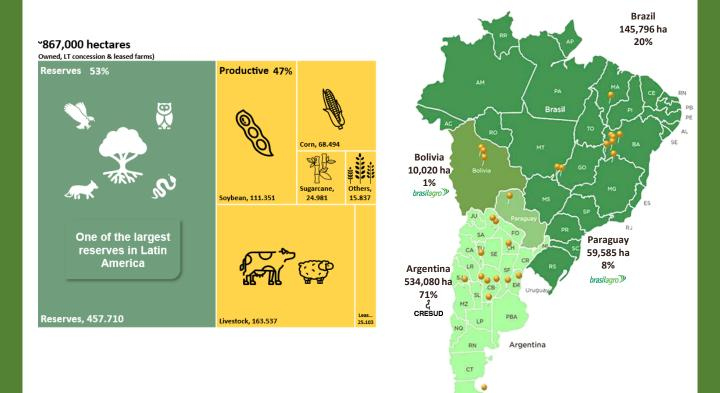
Real Estate

LEADING AGRICULTURAL COMPANY Managing an approximately 800k ha portfolio in Argentina, දိ CRESUD and in Brazil, Paraguay & Bolivia through our subsidiary Brasilagro. **DIVERSIFIED PORTFOLIO** Exposure to farmland in Argentina, Brazil, Paraguay 100% 39.4% and Bolivia mitigates agribusiness risks. Farms in brasilagro **P** ARGENTINA **PIONEER IN FARMLAND REAL ESTATE** Regional Farmland State of the art farmer with proven track record rotating the Brazil, Bolivia & portfolio. Management of great experience and unique Paraguay skills. 50.1% 17.7% **CONTROLLER OF IRSA** ,fy Largest diversified real estate company that manages a Agrofy rental portfolio of more than 500k sqm of GLA in Argentina Agribusiness Aaricultural STRONG CAPITAL MARKETS' TRACK RECORD commercial Marketplace services Listed on BYMA since 1960 (CRES) and on NASDAQ since 1997 (CRESY). First argentine agricultural company to be listed abroad Argentina.





REGIONAL AGRICULTURAL PORTFOLIO




FARMING ACTIVITY



SUGARCANE PRODUCTION (Th. Tn)

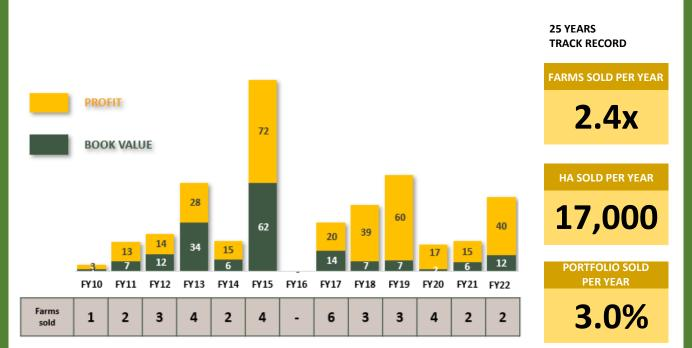




MEAT PRODUCTION & HEADS (Th. Tn. & Th. units)

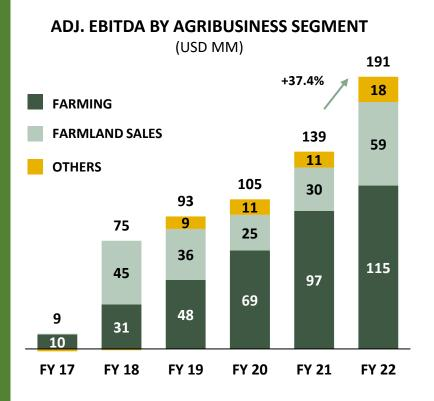


FARMLAND SALES TRACK RECORD



ADJUSTED EBITDA EVOLUTION AND DEBT PROFILE

JUNE 30, 2021 - USD MILLION



DEBT Description	Amount	Maturity
Short term debt	81.1	<360 days
Series XXXII	34.3	Nov-22
Series XXIII*	113.2	Feb-23
Series XXX	25.0	Aug-23
Series XXXI	0.8	Nov-23
Series XXXIV	24.0	Jun-24
Series XXXIII	18.8	Jul-24
Series XXXV	41.8	Sep-24
Series XXXVII	24.4	Mar-25
Series XXXVI	40.6	Feb-25
Other Debt	37.1	-
GROSS DEBT	441.1	
Cash & Equivalents	58.0	
NET DEBT	383.1	