

ເ **CRESUD IIIQ 2021 Conference Call** May 13, 2021





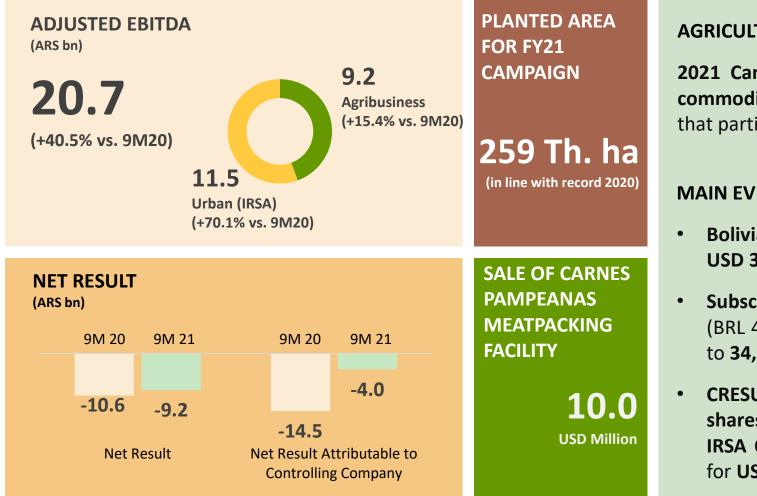


Hosted by:

 Alejandro Elsztain, CEO
 Carlos Blousson, General Manager of Argentina
 Matias Gaivironsky, CFO



MAIN EVENTS FOR 9M 2021



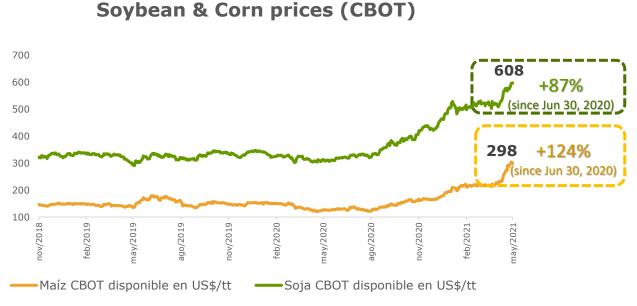
AGRICULTURAL 2021 SEASON PROGRESS

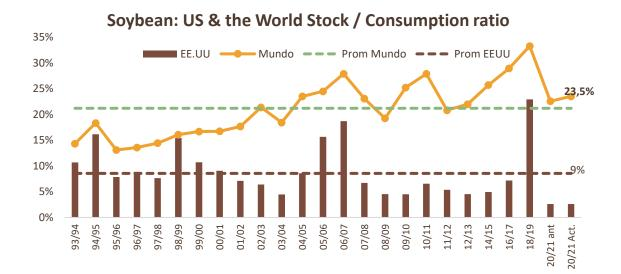
2021 Campaign driven by strong recovery in **commodity prices** offset by weather conditions that partially affected expected yields.

MAIN EVENTS

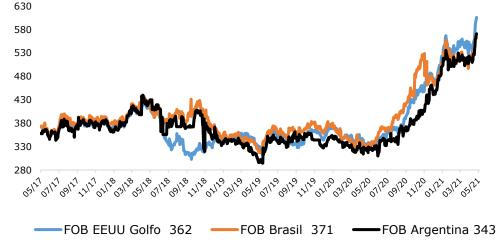
- Bolivia farmland sale to Brasilagro for USD 31 million.
- Subscription in Brasilagro capital increase (BRL 440 mm) increasing stake from 33,8% to **34,1%** (net of treasury shares).
- **CRESUD** Capital increase of **90 million** shares for USD 42.5 million & subsequent IRSA Capital increase of 80 million shares for USD 28.8 million.

FARMING: COMMODITY PRICES AND GLOBAL STOCKS

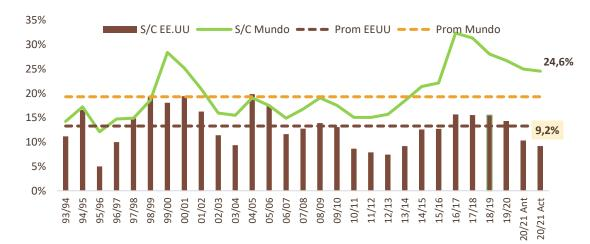




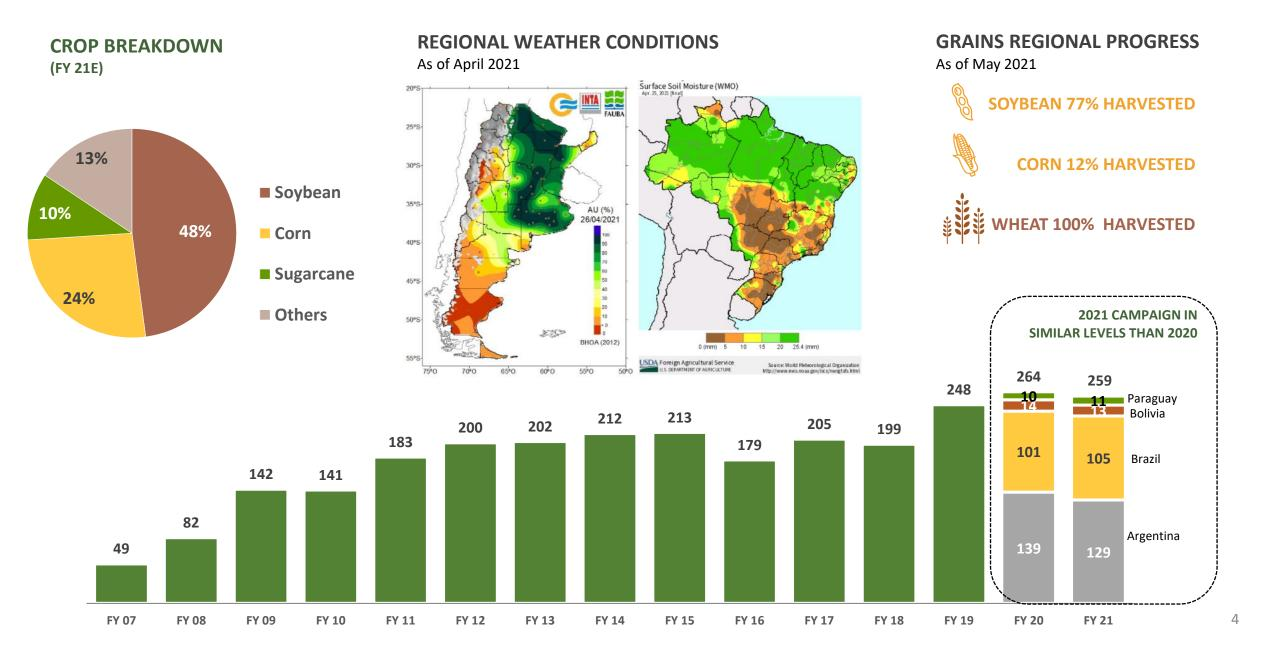
FOB SOYBEAN PRICE US, BRAZIL & ARGENTINA



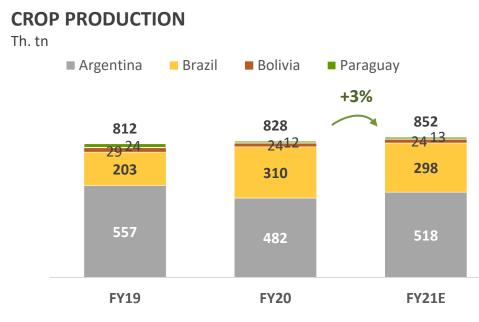




FARMING ACTIVITY: 2021 CAMPAIGN PROGRESS



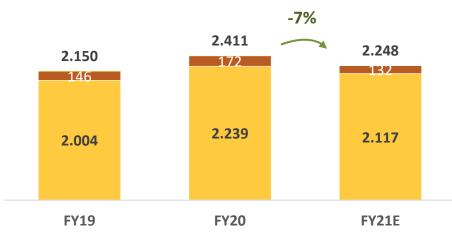
GOOD FARMING PROSPECTS FOR 2021 CAMPAIGN

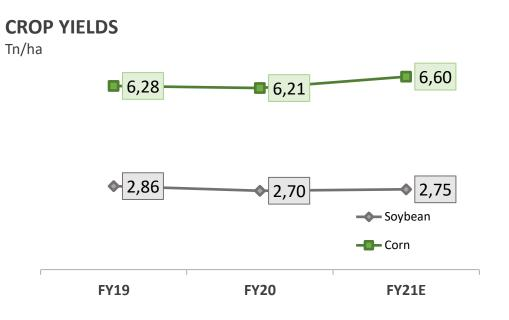


SUGARCANE PRODUCTION


Tn/ha

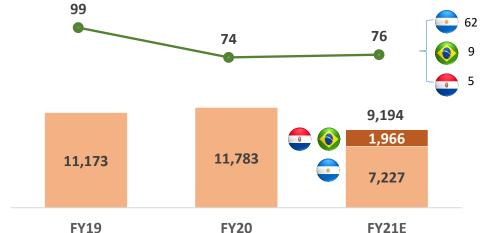
Brazil Bolivia





MEAT PRODUCTION





BOLIVIA FARMLAND SALE TO BRASILAGRO

FEBRUARY 2021

- <u>Stake sold</u>: **100% of Bolivia subsidiaries** (Agropecuaria Acres del Sud S.A., Ombu Agropecuaria S.A, Yatay Agropecuaria S.A. & Yuchan Agropecuaria S.A)
- Surface sold: 9,900 ha
- Location: Santa Cruz de la Sierra (Bolivia corn belt)
- Sale price: USD 31 million
- Transaction approved by the Board & Audit Committee of Cresud, the Board of Brasilagro and its shareholders' meeting, unanimously.





With this sale, the Company continues to promote its regional expansion and consolidation strategy through BrasilAgro, maintaining ownership of its farms in Argentina



BRASILAGRO CAPITAL INCREASE

FEBRUARY 2021

R\$440.0 million

Primary offering + R\$60.0 million Secondary offering

20.0 million shares Primary offering + 2.7 million secondary offering

82.1 million shares Brasilagro new capital stock

((()
	رر ار

Favorable timing for agricultural commodities and real estate business



Huge agri-land development addressable market with several opportunities to be tapped



Robust mapped pipeline with few potential competitors



Seasoned and experienced management team able to deploy capital at attractive returns



Win-win transaction providing growth and attractive returns with solid increase in stock's liquidity

ද<u>ိ</u> CRESUD 6.9 million shares Subscription

Bolivia farmland sale

Subscription payment

From 33.8% to 34.1%

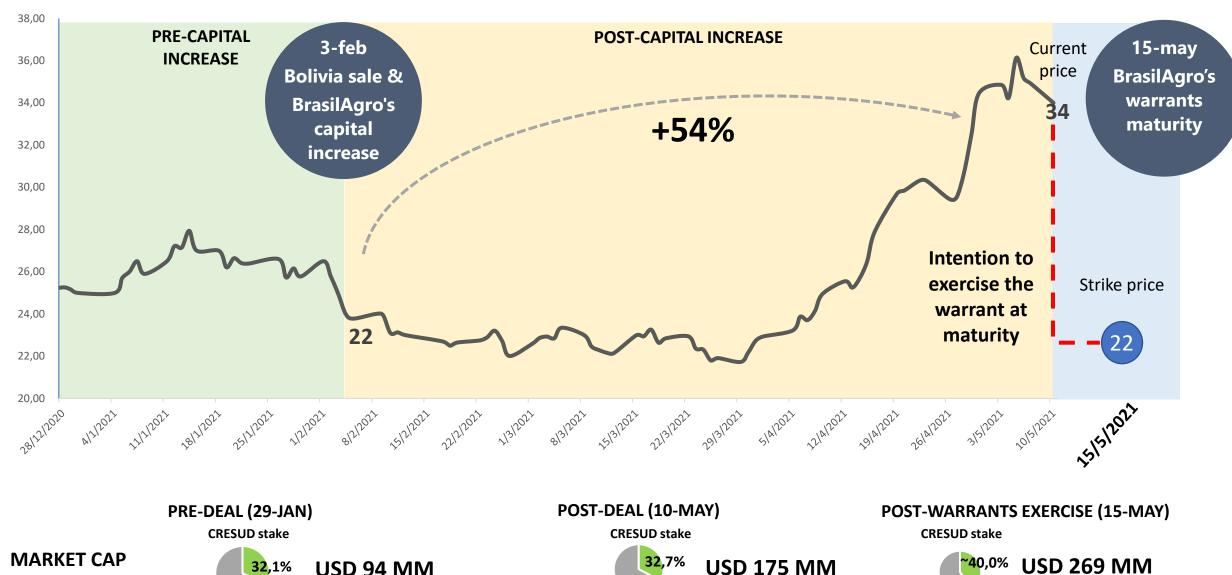
Cresud stake in Brasilagro (net of treasury shares)

CRESUD INVESTMENT IN BRASILAGRO

SHARE PRICE EVOLUTION (BRL) – CALENDAR YEAR 2021

BRL/Share

TO CRESUD



SALE OF CARNES PAMPEANAS MEATPACKING FACILITY

FEBRUARY 2021

- Stake sold: 100% of Sociedad Anónima Carnes Pampeanas S.A.
- Sale Price: USD 10 million
- **Debt of ARS 950 million** (consolidated in our financial statement) assumed by the buyer
- Accounting result: ARS 620 million



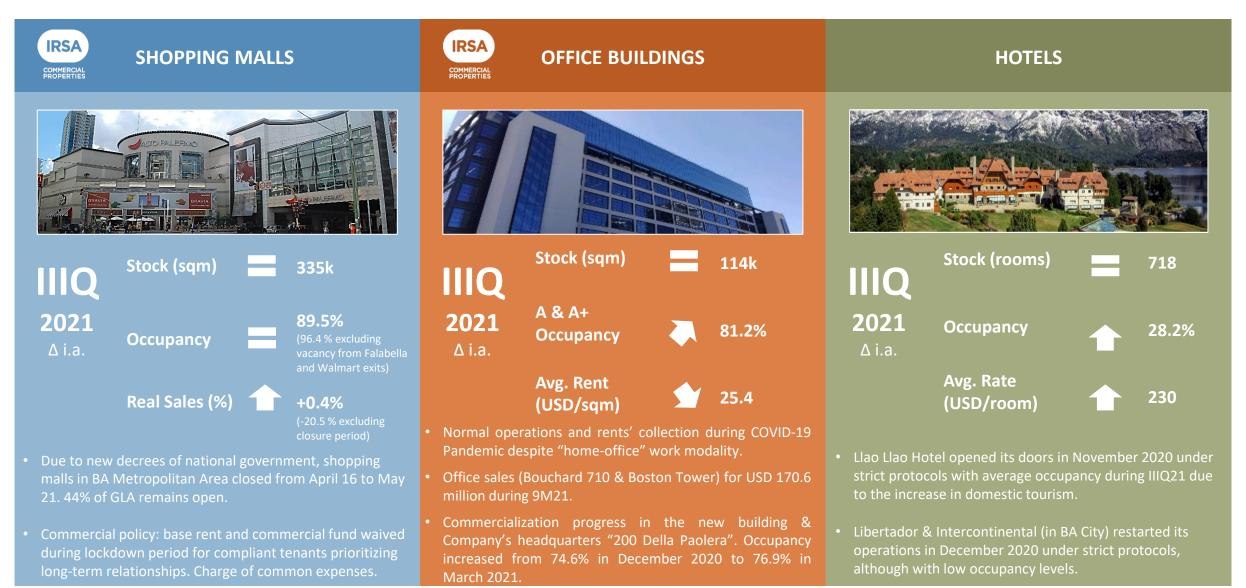
Carnes Pampeanas S.A. was acquired by CRESUD in 2007 in partnership with Tyson Foods and Cactus Feeders. Subsequently we have increased our participation in the business, reaching all the shares of the company since 2011.

Santa Rosa



INVESTMENT IN IRSA - ARGENTINA RENTAL SEGMENT

AS OF MARCH 31, 2021





CONSOLIDATED FINANCIAL STATEMENTS

MARCH 31, 2021 - ARS MILLION

P&L		Agribusiness		Urban Business			Total			
Pč	κL	9M 2021	9M 2020	Var %	9M 2021	9M 2020	Var %	9M 2021	9M 2020	Var %
1	Revenues	16,895	19,361	-12.7%	9,151	17,336	-47.2%	26,046	36,697	-29.0%
2	Costs	-14,994	-15,935	-5.9%	-4,468	-6,707	-33.4%	-19,462	-22,642	-14.0%
3	Initial recognition and changes in the FV of biological assets and agricultural products at the point of harvest	9,145	3,734	144.9%	-	-	-	9,145	3,734	144.9%
4	Changes in the net realizable value of agricultural products after harvest	271	502	-46.0%	-	-	-	271	502	-46.0%
5	Gross Profit	11,317	7,662	47.7%	4,683	10,629	-55.9%	16,000	18,291	-12.5%
6	Change in Fair Value	52	17	205.9%	-6,839	3,124	-318.9%	-6,787	3,141	-316.1%
7	Farmland Sales	103	461	-77.7%	-	-	-	103	461	-77.7%
8	S,G&A Expenses ⁽¹⁾	-2,809	-3,398	-17.3%	-3,226	-3,561	-9.4%	-6,035	-6,959	-13.3%
9	Other Net Operating Results	-699	1,961	-135.6%	-52	121	-143.0%	-751	2,082	-136.1%
10	Operating Income	7,964	6,703	18.8%	-5,434	10,313	-152.7%	2,530	17,016	85.1%
11	Results of associates and JV							-2,059	836	-346.3%
12	Net Financial Results							1,324	-22,870	-
13	Income Tax							-2,924	-4,503	-35.1%
14	Net Result from continuing operations							-1,129	-9,521	-88.1%
15	Net Income from discontinuing operations							-8,102	-1,068	658.6%
16	Net Income						-	-9,231	-10,589	-12.8%
	Attributable to:									
17	Controlling Interest							-3,997	-14,529	-72.5%
18	Non-controlling Interest							-5,234	3,940	-232.8%
2+8	Total Costs + Expenses	-17,803	-19,333	-7.9%	-7,694	-10,268	-25.1%	-25,497	-29,601	-13.9%

ADJUSTED EBITDA BY SEGMENT

MARCH 31, 2021 - ARS MILLION

A	Agribusiness	9M 2021	9M 2020	Var %
1	Farmland Sales	2,705	1,695	59.6%
2	Farming	5,505	5,742	-4.1%
3	Grains	2,631	3,247	-19.0%
4	Sugarcane	1,896	2,124	-10.7%
5	Cattle	720	146	393.2%
6	Agriculture Rent & Services	257	225	14.7%
7	Others (including Agro-industrial & FYO)	1,268	737	72.0%
8	Total	9,478	8,174	16.0%

U	rban Segment	9M 2021	9M 2020	Var %
9	Shopping Malls	2,029	5,665	-64.2%
10	Offices	1,375	1,961	-29.9%
11	Hotels	-288	682	-142.2%
12	Sales & Development	8,915	-464	-

CONSOLIDATED FINANCIAL STATEMENTS

MARCH 31, 2021 - ARS MILLION

Net financial	CRES	UD + BRASIL	AGRO		IRSA			Total	
Results	9M 2021	9M 2020	Var %	9M 2021	9M 2020	Var %	9M 2021	9M 2020	Var %
1 Net Interest, loss	238	78	205.1%	90	191	-52.9%	328	269	21.9%
2 Net exchange difference	1,014	-4,814	-	2,291	-6,527	-	3,305	-11,341	-
3 Result for debt swap	-3	-	-	-	-	-	-3	-	-
4 Earned dividends and other net financial costs	-784	38	-2,163.2%	-868	-417	108.2%	-1,652	-379	335.9%
Profit from FV of financial 5 assets and derivate instruments	4,019	-728	-	3,985	-689	-	8,004	-1,417	-
6 Adjustment for inflation	-176	-275	-36.0%	191	402	-52.5%	15	127	-88.2%
7 Net Financial Results	57	-9,809		1,267	-13,061		1,324	-22,870	
		Nominal 8	& Real Official	Exchange Ra	te evolution (/	ARS/USD)			
			9	M 21 vs 9M 2	0				
	+51 (Real FX					(1	+30.6% Real FX -3.5%)		
			+ 7.6% al FX -0.1%)					+9.3% (Real FX -3.2%	5)
82,16	99,02	92,10	91,9	96	95,38 • 70.46	95,79 • 76.18	95,0 84.15		92.00
 Real FX Nominal FX 42.46 	57.59	59.89	64.4	47	70.46	70.10			
30/6/2019	30/9/2019	31/12/2019	9 31/3/2	2020 3	80/6/2020	30/9/2020	31/12/2	2020 3	1/3/2021

14

CRESUD CAPITAL INCREASE

MARCH 2021

USD 42.5 million Funds received	90.0 million shares (87.3 million preemptive right subscription & 2.6 million from accretion rights) + 90.0 million warrants for 90 million additional new shares	
February 19, 2021 Record date ARS 70.3 or USD 0.472 Common shares' Subscription Price USD 4.72	 EQUITY INVESTMENTS Opportunity to invest in subsidiaries, mainly IRSA. Opportunity to exercise warrant of Brasilagro 	USE OF proceeds DEBT CANCELLATION & WORKING CAPITAL IN ARGENTINA
ADS Subscription Price	EXPOSURE TO AGRICULTURAL 4	3 AGRICULTURAL ACTIVITIES
USD/ADS 5.66 or USD/share 0.566 Warrant strike price 5 years Warrant maturity	exposure to FyO and/or Agrofy in their regional expansion	• Investments in agricultural activities in Argentina, Latin America or other countries where we find opportunities according to our commercial strategy 15

IRSA CAPITAL INCREASE

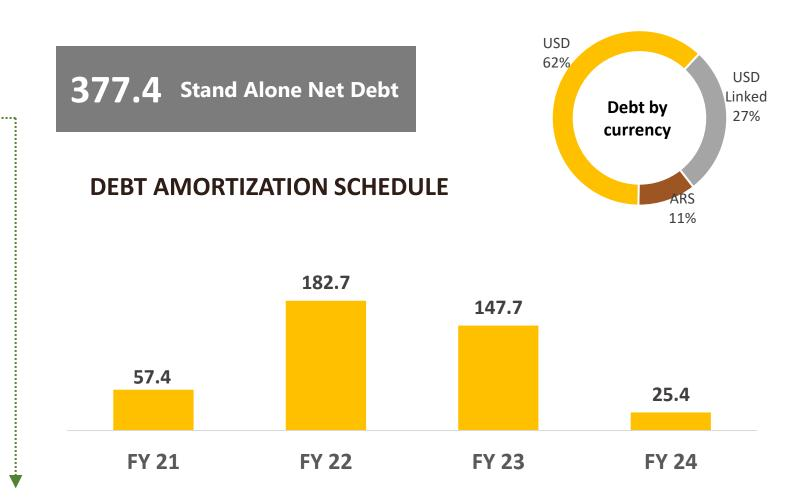
MAY 2021 - SUBSEQUENT EVENT

USD 28.8 million Funds to be received	 80.0 million shares (79.1 million preemptive right subscription & 0.9 million from accretion rights) + 80.0 million warrants for 80 million additional new shares + 19% oversubscribed 658.7 million shares IRSA new capital stock
April 16, 2021 Record date	EQUITY INVESTMENTS USE OF PROCEEDS DEBT CANCELLATION &
ARS 58.35 or USD 0.36 Common shares' Subscription Price	 Group shares trading at historical minimum prices, highly discounted Inconcelled WORKING CAPITAL IN ARGENTINA
USD 3.60 ADS Subscription Price	
USD/ADS 4.32 or USD/share 0.432 Warrant strike price	OTHER BUSINESS OPPORTUNITIES 4 3 REAL ESTATE DEVELOPMENTS
5 years Warrant maturity	 In Argentina and/or abroad that could represent an opportunity In Argentina and/or abroad that could In Argentina and/or mixed use projects in Argentina
CRESUD, exercising its preemptive rights, has subscribed new shares according to its 62.3% stake.	for long-term capital appreciation

CRESUD STAND ALONE DEBT

AS OF MARCH 31, 2021 - USD MILLION

Description	Amount	Maturity	
Short term debt	23.1	<360 days	
Series XXVIII	27.5	Apr-21	
Series XXV	59.6	Jul-21	
Series XXVII	5.7	Jul-21	
Series XXIX	83.0	Dec-21	
Series XXXII	34.3	Nov-22	
Series XXIII	113.0	Feb-23	
Series XXX	25.0	Aug-23	
Series XXXI	1.2	Nov-23	
Other Debt	40.8	-	
GROSS DEBT	413.2		
CASH & EQ.	35.8		
NET DEBT	377.4		



Series XXIV maturity falls within the period contemplated by the provision 7230 of Argentine Central Bank.



Contact Information

ALEJANDRO ELSZTAIN – CEO MATÍAS GAIVIRONSKY – CFO SANTIAGO DONATO – IRO Tel +(54 11) 4323 7449 NASDAQ Symbol: CRESY BYMA Symbol: CRES

www.cresud.com.ar Contact e-mail: ir@cresud.com.ar

Follow us on Twitter

Independent Auditors

🕖 @cresudir

Corporate Offices Carlos M. Della Paolera 261 Piso 9 Tel +(54 11) 4323 7400 Fax +(54 11) 4323 7480 (C1001ADA) - City of Buenos Aires - Argentina

PricewaterhouseCoopers Argentina Tel +(54 11) 4850 0000 Bouchard 557 7º Floor C1106ABG – City of Buenos Aires - Argentina

Cautionary Statement

Investing in all equities, including natural resources and real estate-related equities, carries risks which should be taken into consideration when making an investment.

This institutional presentation contains statements that constitute forward-looking statements, in that they include statements regarding the intent, belief or current expectations of our directors and officers with respect to our future operating performance. You should be aware that any such forward looking statements are no guarantees of future performance and may involve risks and uncertainties, and that actual results may differ materially and adversely from those set forth in this presentation. We undertake no obligation to release publicly any revisions to such forward-looking statements to reflect later events or circumstances or to reflect the occurrence of unanticipated events.

Additional information concerning factors that could cause actual results to differ materially from those in the forward-looking statements can be found in the companies' Forms 20-F for Fiscal Year 2020 ended June 30, 2020, which are available for you in our websites.